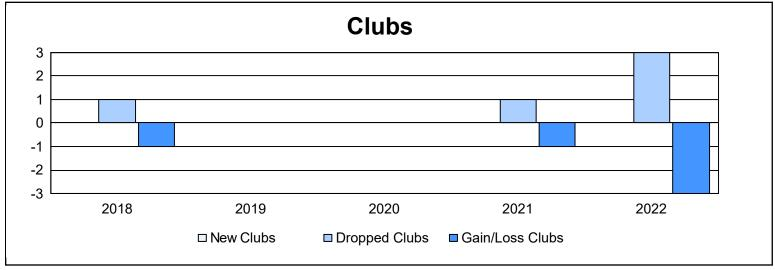
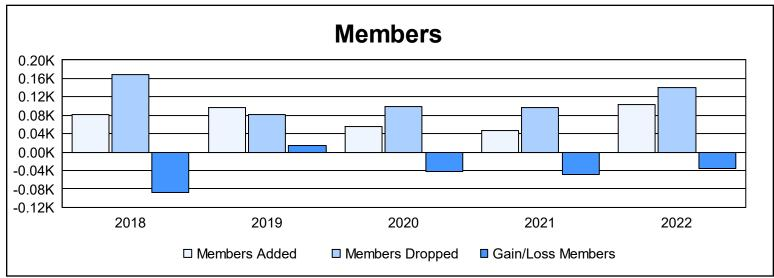
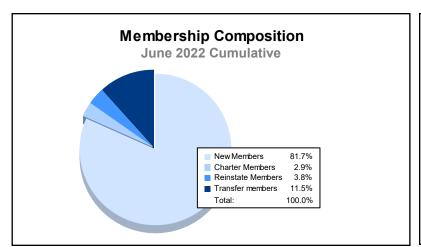
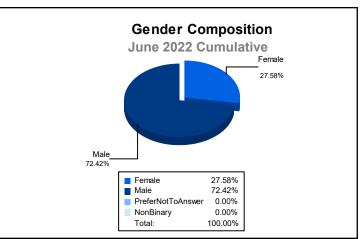
District A 9 As of June 2022 Cumulative

Year	New Clubs	Dropped Clubs	Gain/ Loss Clubs	New Members	Charter Members	Reinstate Members	Transfer Members	Total Member Added	Total Members Dropped	Gain/ Loss Members
2017-2018	0	1	-1	69	0	7	5	81	169	-88
2018-2019	0	0	0	87	0	1	9	97	82	15
2019-2020	0	0	0	48	0	6	2	56	99	-43
2020-2021	0	1	-1	35	2	10	0	47	96	-49
2021-2022	0	3	-3	85	3	4	12	104	140	-36
Average	0	1	-1	65	1	6	6	77	117	-40









MBR0065 Page 2 of 2 4/10/2023 8:11:55AM